Weekly Lesson Plan Week 12, C-F, Dress Up Day

	Theme & Letter	Language & Literacy	Math	Music & Movement	Shape	SCIENCE/ SOCIAL STUDIES	ART	STORY Time
MON	Cc – Cat Decorate C like a cat	C says /c/ as in a cut Blending: ca, ce, ci, co, cu	Cupcake Liner Counting	Shake bottles of sprinkles like a morocco while music plays	Parallelogram - Introduce	Science Experiment: Rainbow in a jar	Decorate a muffin (use the sheet provided or make your own)	If You Give a Cat a Cupcake
TUE				Dress Up Day A COSTUME, IF YOU WANT TO DRESS UP				
	Fall BINGO	Letter recognition	Pumpkin Number Puzzle	Monster Stomp song	Sphere – pumpkin shape	Experiment	Candy Corn Craft	The Pumpkin Parable
WED	Dd – Dog Decorate D with dots	D says /d/ as in knocking on a door Blending: da, de, di, do, du	Subtraction to 5 (dog house sheet, cut out dogs)	Whistle Song	Parallelogram – build	Science: Sound vibrations; make a simple whistle	Dog Cityscape	Whistle for Willie by Ezra Jack Keats
TH	Ee – Ear Decorate letter E with ears cut from magazines	E says /e/ as in "Eh, What'd you say?" Vowel E	Sorting Loud/Quiet	Guess the Sound	Parallelogram – in real life	Science: How Ears work Inner Ear Playdough Mat	Ears Headband	The Ear Book
FRI	Ff – Fireflies Decorate F with finger prints to look like fireflies	F says /f/ as in firefly (blink hand open and closed) Blend: fa, fe, fi, fo, fu	Firefly adding	Firefly Movement Poses	Parallelogram – Trace	Learn about fireflies	Lantern with fireflies	The Very Lonely Firefly By Eric Carle

Supply List:

(You do not need to buy these things. This list is for your convenience in case you want to do any of the activities I demonstrate at home. I try to use common household items, so you won't have to buy many things. You may want to stock up on common art supplies such as glue, construction paper, and washable paint.)

Monday – Decorate a cupcake sheet
Use crayons/markers, glitter, etc. to decorate your cupcake

Tuesday – Candy Corn sheet Print or draw candy corn, white, orange, yellow paper, glue

Wednesday – Dog City Scene picture
Blue background paper, black paper, newspaper/magazine,
dog printable, glue, scissors

Thursday – Big Ear headband Ear printable, construction paper for headband, scissors, glue

Friday – Firefly Jar/Lantern
Construction paper, scissors, glue, firefly sheet or draw your ow



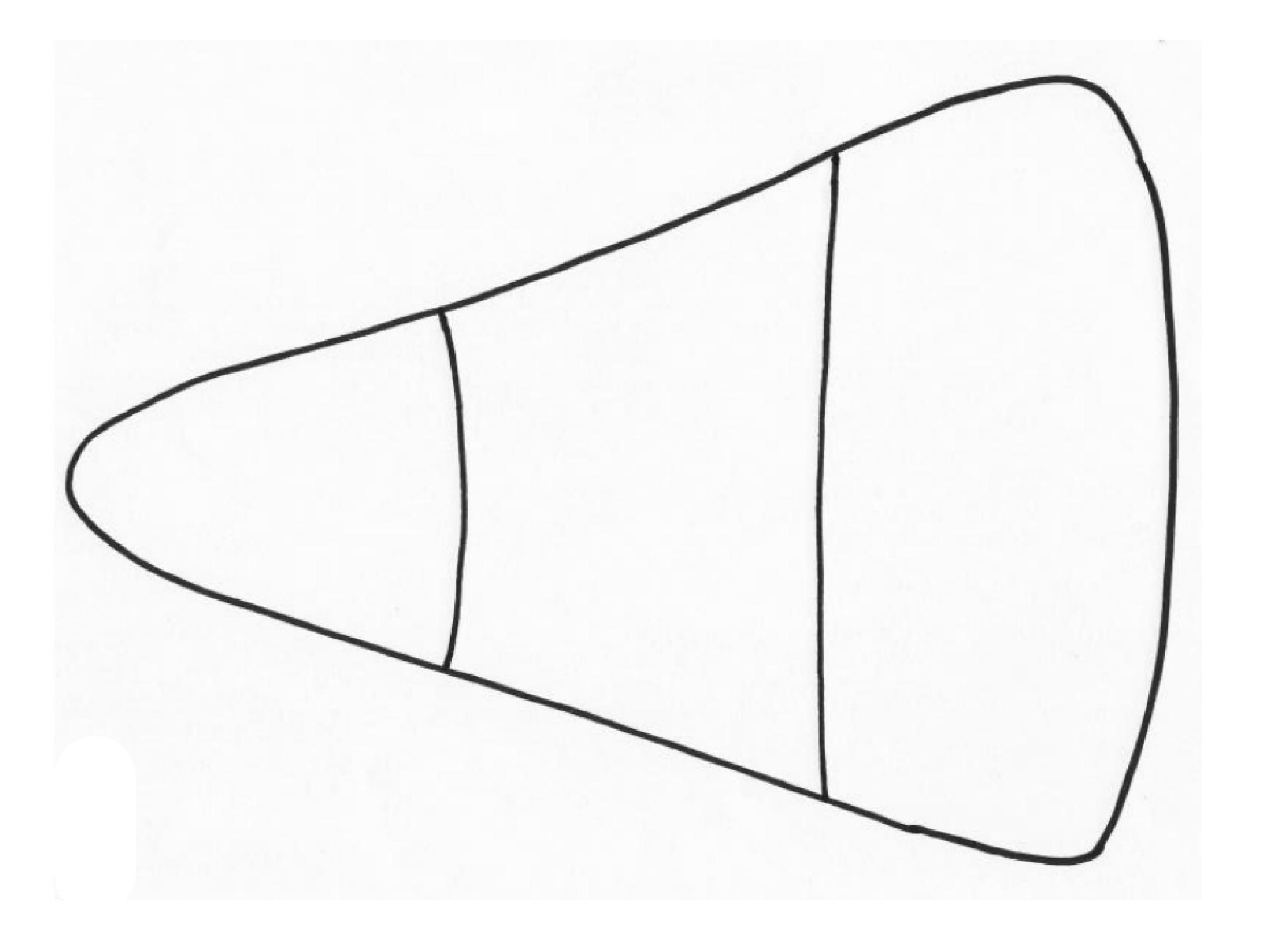






Permission to reproduce and distribute this page has been granted by the copyright holder, HarperCollins Publishers. Art © 2008 by Fermission











. ,





This game is an extra activity for you to do at home, if you would like. Simply cut out the dog, roll and dice and count and move the dog that many spaces. Continue rolling, counting, and moving until the dog reaches the donut.

LOUD

SOFT









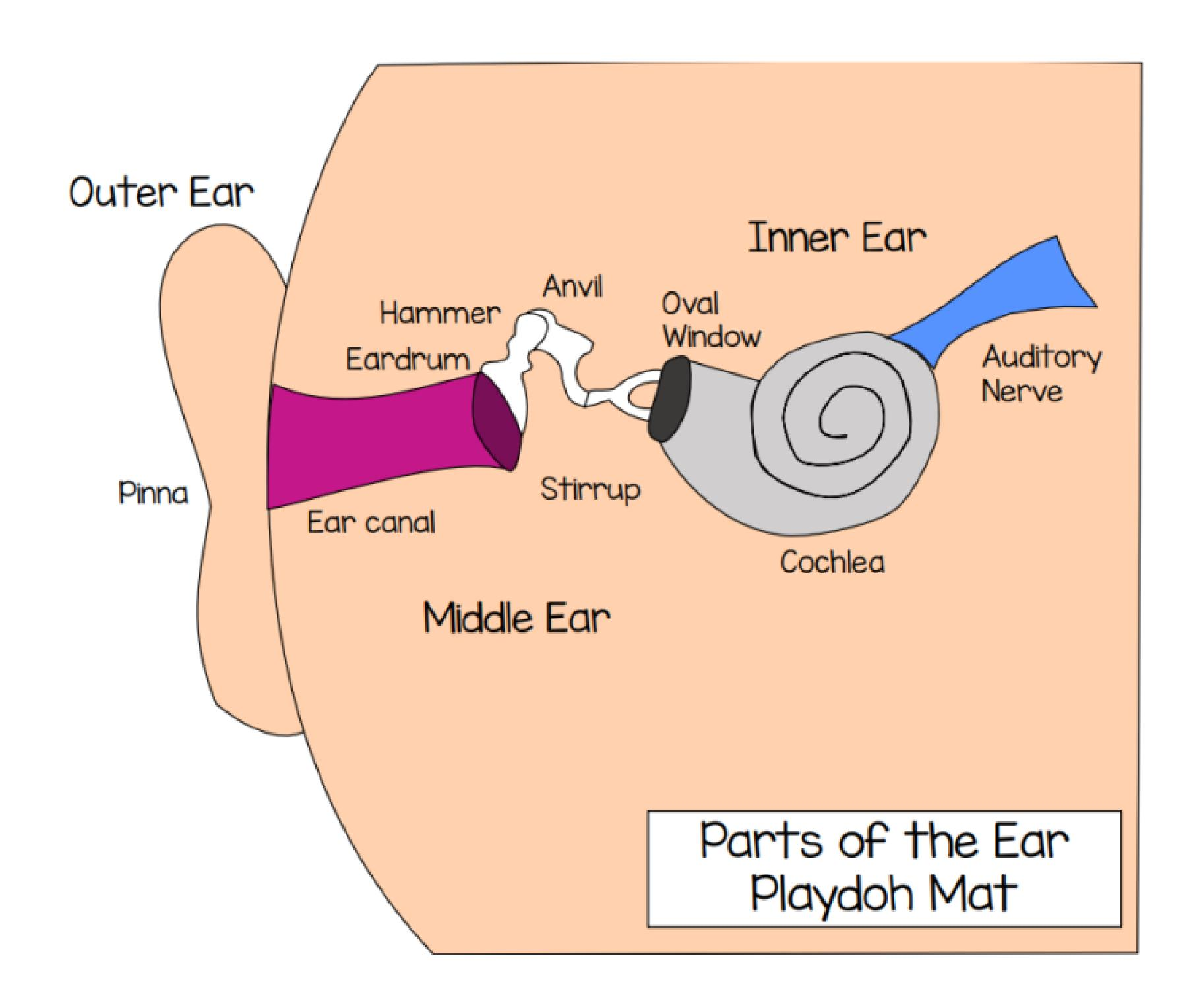


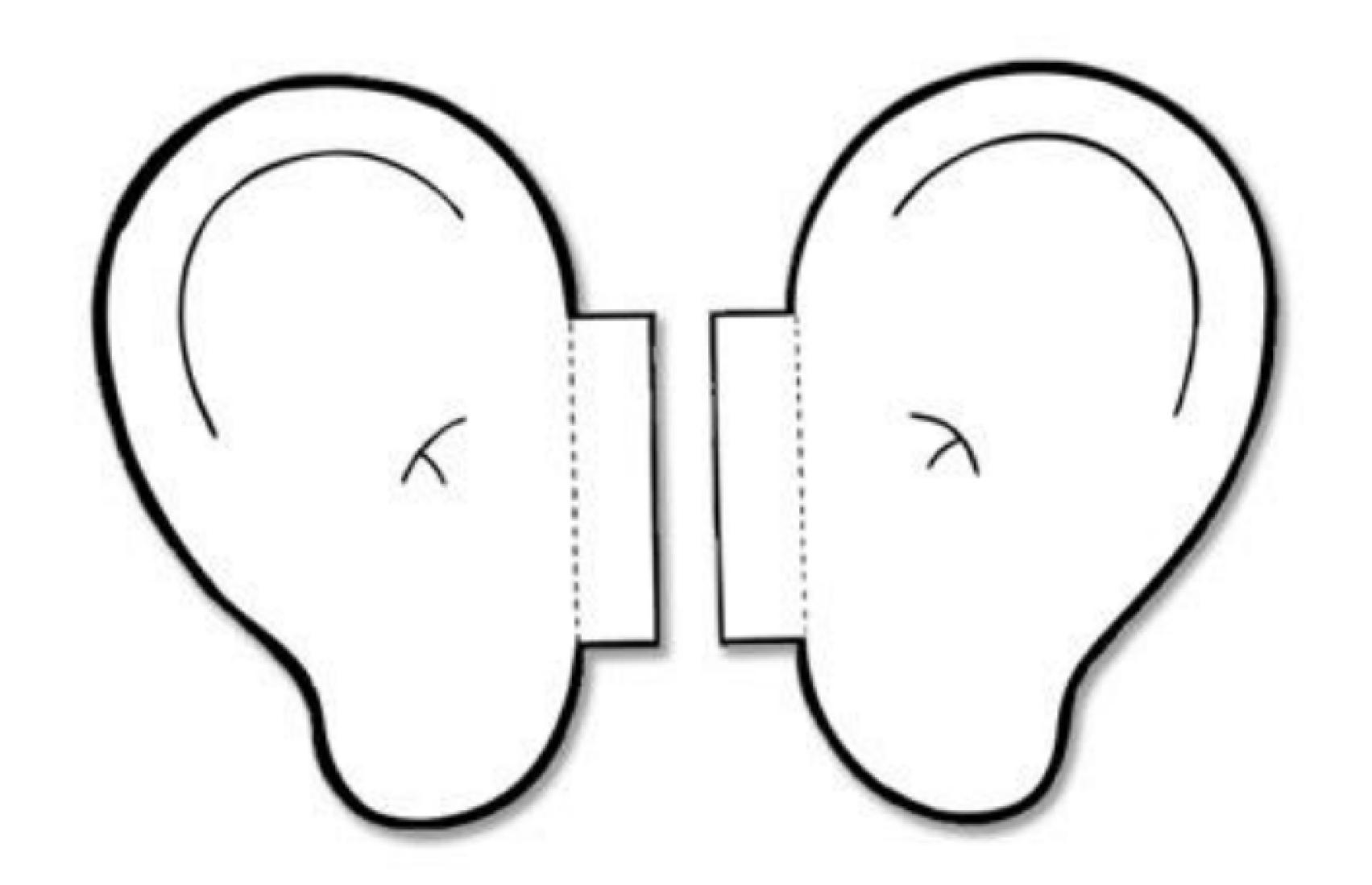


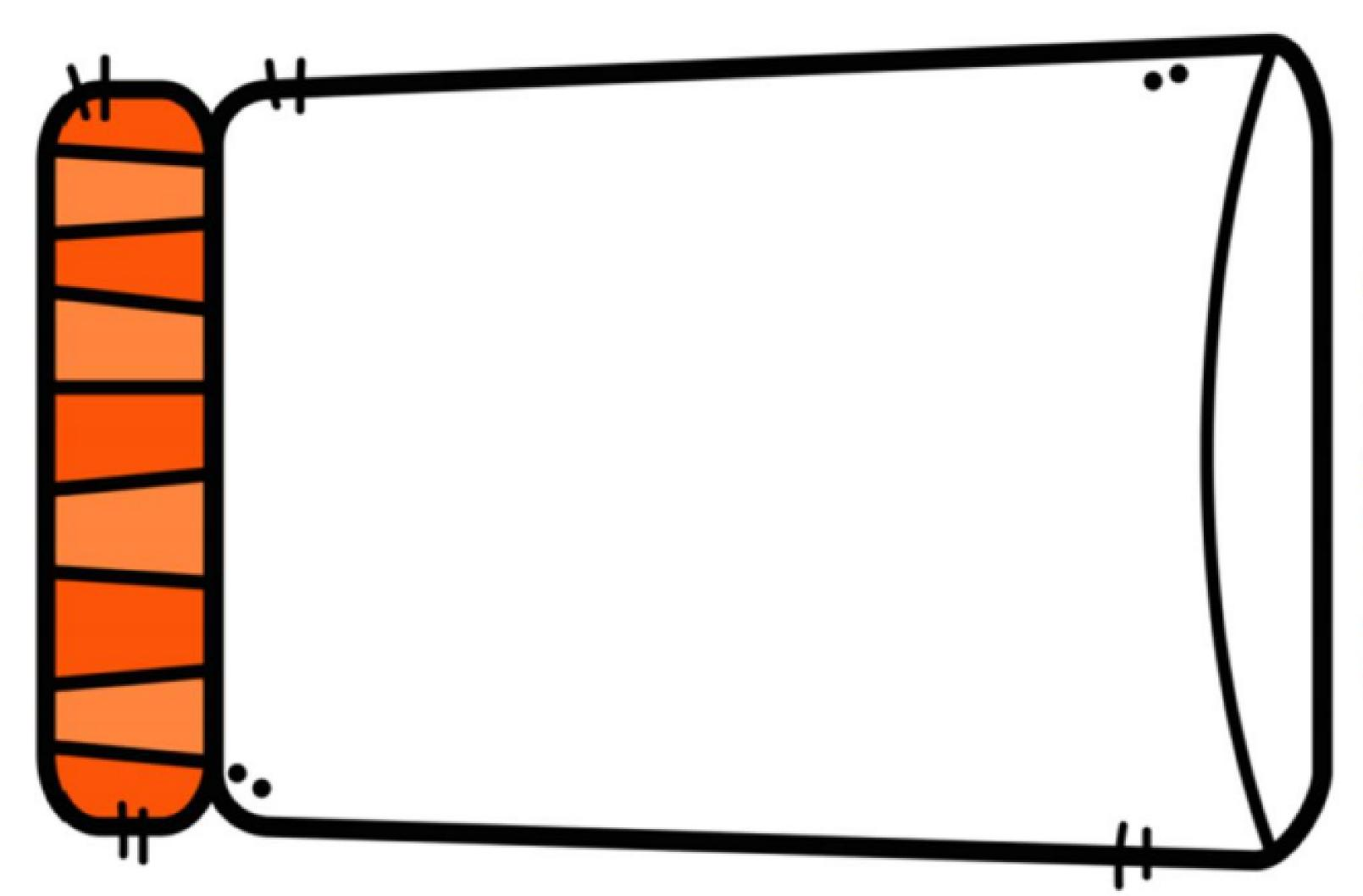












© Rediscovered Families for Simply Kinder













