*Wear a hat on Monday! Weekly Lesson Plan Week 8, H-L

	Theme & Letter	Language & Literacy	Math	Color	Shape	ART	SCIENCE/ SOCIAL STUDIES	STORY Time	
MON	Hh – Hats Decorate H with happy face stickers	H says /h/ as in running and breathing hard. Blending ha, he	Introduce number 8 Write number 8	Brown – There is a color we all know, can you guess what it is? BROWN, BROWN, BROWN, that's how you spell brown.	Pentagon – Introduce with poem/5 sides Hats shape sheet	Paper Hat	Party Hat volcano	Old Hat, New Hat by Jan and Stan Bernstein	
TUE	li – Iguana Decorate I with green paper pieces like an iguana	I says /i/ as in "icky dots" Everyone will get a turn to put an icky dot on the teacher Vowel people puppet I.	Review number 8 Iguana Measuring sheet	Brown	Pentagon	Iguana paper craft (template included in worksheets for this week)	All About Iguanas	Me Too Iguana	
WED	Jj – Jokes Decorate J with Jelly beans (print or draw)	J says /j/ as in jump Blending: ja, je, ji	Review number 8 Jelly Bean Graphing	Brown	Pentagon – happy face coloring page	Joke Glasses	Homemade slime experiment	Get the Giggles by Scholastic	
TH	Kk – Keys Decorate K with tin foil pieces like a silver key	kick (get a visit Count 8 keys rate K with from Kermit) Ordering by Size ill pieces		Brown	Pentagon Lock and Key shape worksheet	Old key necklace	How keys are made	The Key Keeper Lost His Keys" by Alyssa Liang	
FRI	LI – Leaves Decorate L with leaves Blending: la, le, li Count, Color Graph sheet		number 8 Count, Color	Review (Each week, we will review any colors/shapes we have learned in past weeks)	Review all shapes learned thus far	Paper bag fall tree		Fletcher and the Falling Leaves by Julia Rawlinson	

Supply List:

(You do not need to buy these things. This list is for your convenience in case you want to do any of the activities I demonstrate at home. I try to use common household items, so you won't have to buy many things. You may want to stock up on common art supplies such as glue, construction paper, and washable paint.)

Monday -

Happy face stickers (or draw), Paper hat printable, items to decorate hat, glue





Tuesday –

Green paper, glue, iguana paper template, markers

Wednesday -

Old glasses (child sunglasses or old reading glasses without lenses), paper or felt, egg carton cup (for nose), tape

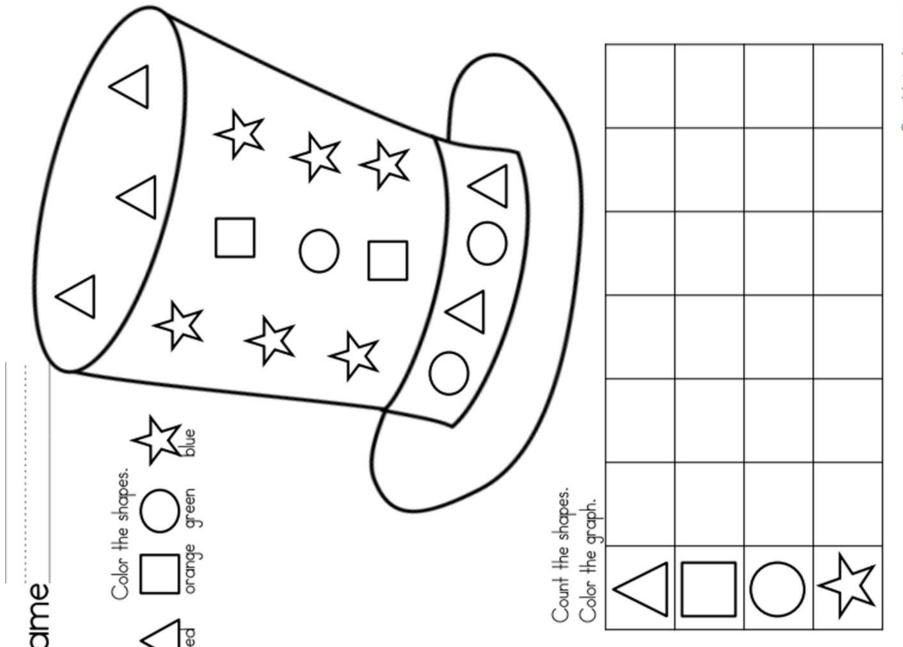
Thursday –

Tin foil, glue, yarn or string, straw (cut into pieces), old key


Friday –

Leaves, glue, paper bag, red/yellow/orange paper, glue






© madebyteachers.com



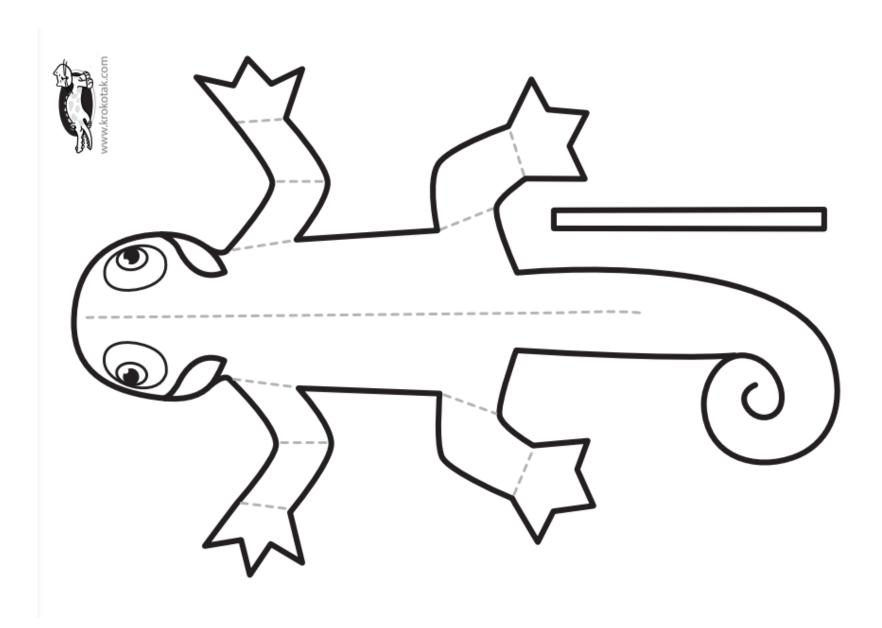
THE THE WAR

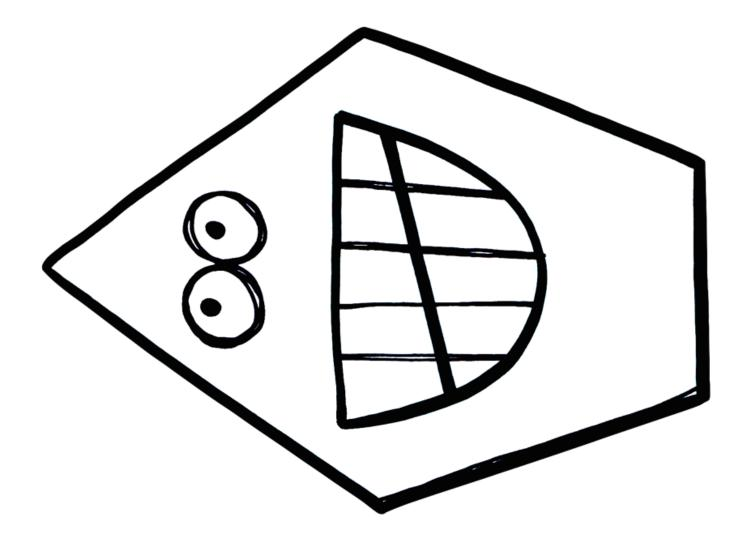
Take the ruler and measure different objects.
 Color in the leaf that matches how long the object is.


Iguana Inches



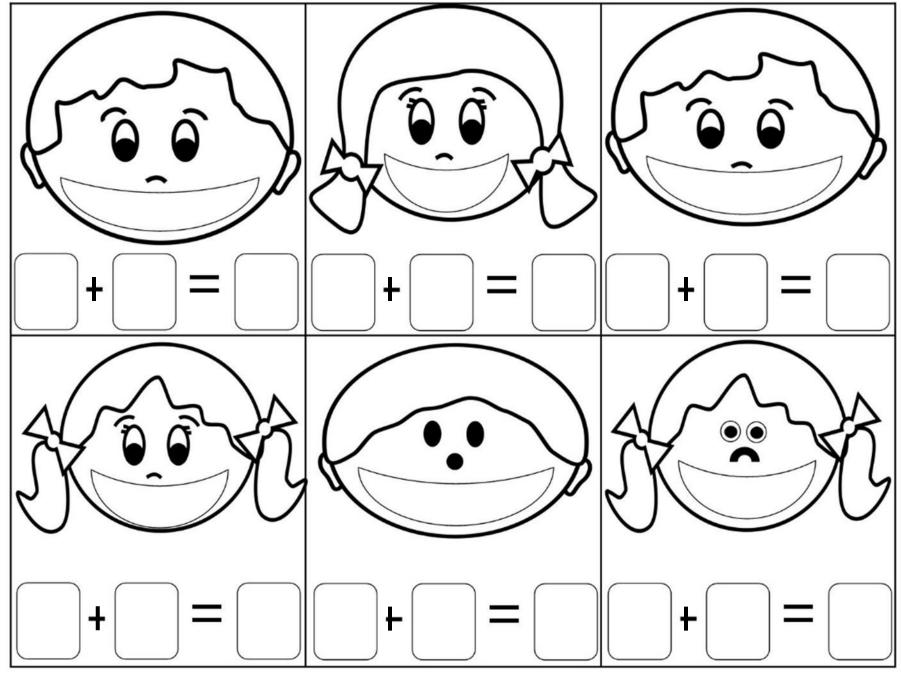
Copyright Homemade-Preschool.com

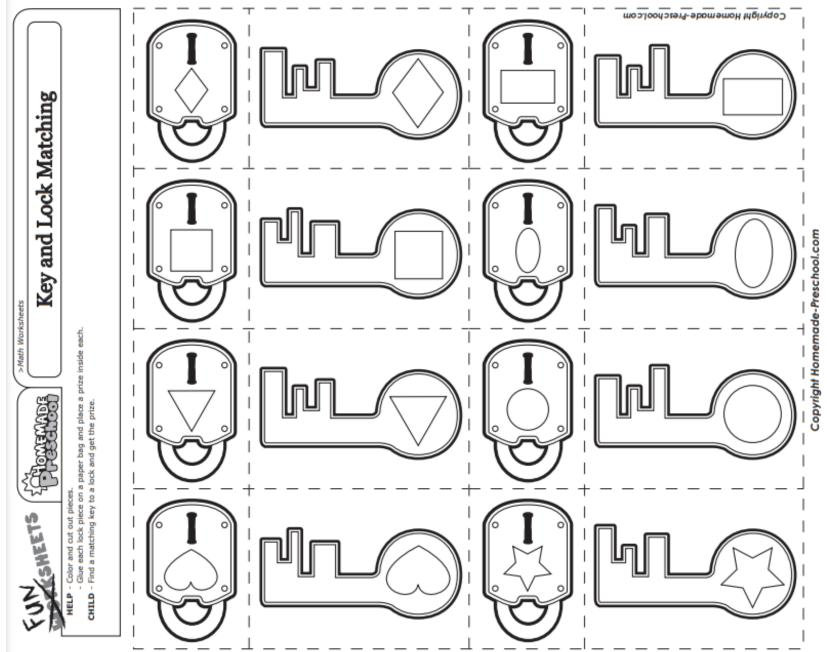







17	16	15	14	13	12	11	10	6	8	7	9	2	4	3	2	1	





Count, color, and graph.



Leaf Types

There are many types of leaves. Go outside and see if you can find any of these leaf shapes.

